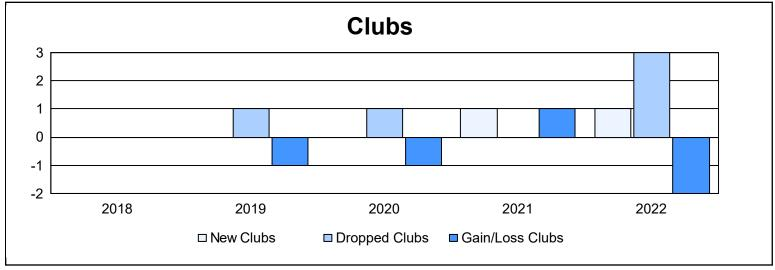
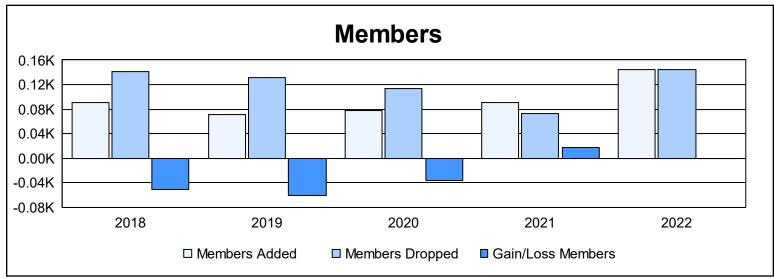
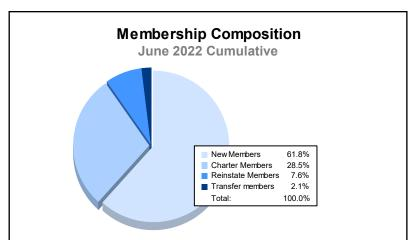
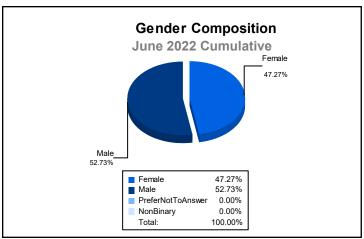
District 8 S As of June 2022 Cumulative

Year	New Clubs	Dropped Clubs	Gain/ Loss Clubs	New Members	Charter Members	Reinstate Members	Transfer Members	Total Member Added	Total Members Dropped	Gain/ Loss Members
2017-2018	0	0	0	78	3	5	4	90	141	-51
2018-2019	0	1	-1	63	2	5	1	71	131	-60
2019-2020	0	1	-1	65	3	7	2	77	113	-36
2020-2021	1	0	1	68	18	2	2	90	72	18
2021-2022	1	3	-2	89	41	11	3	144	145	-1
Average	0	1	-1	73	13	6	2	94	120	-26









MBR0065 Page 2 of 2 9/12/2022 2:34:29PM